
S&G® 6880 Series Key Operated Safe Locks

The dependable, secure, and convenient lock option for your safe



The Convenience of a Key

- Lock bolt retraction and extension is controlled directly by turning the key. No combinations or complicated dialing directions to remember.
- Key operated safe locks can be opened faster than combination operated locks.
- Keys are available in various lengths to accommodate different safe door thicknesses.
- Disabling old keys and setting the lock to new keys is accomplished without disassembling the lock, and takes less than 30 seconds without special tools or knowledge.

Special Features:

 Eight or nine opposing brass lever design (depending on the particular model) for extra security and increased resistance to picking.

CEN A, B, C and VdS 1, 2, 3 approved models

- Key retaining design ensures the safe is securely locked whenever the key is removed from the lock.
- Same size and mounting footprint as other standard S&G locks, allowing for easy retrofit without the need for boltwork or mounting screw location changes.

Options:

- Extruded aluminum guide tube makes it easy to insert the key through thick safe doors, and it helps keep dust and dirt out of the lock. It requires a 5/8 inch (0.625" or 15,9 mm) hole through the safe door and an escutcheon.
- Two different styles of key hole escutcheons to help align the key properly when inserting it into the lock.
 The escutcheons also make the front of the safe more attractive.
- A normally open/normally closed switch equipped model is available to report when the lock is opened or closed, or it can be used as a safe alarm circuit shunt.

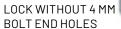




Part numbers

LOCK WITH 4 MM BOLT END HOLES



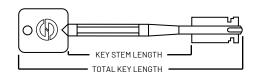




6880-166 replaces (6860-069, 6860-166, and 6880-069)

LOCK MODEL	CEN RATING	VdS RATING	DESCRIPTION
6880-166	В	2	9-LEVER LOCK WITH (2) 4 MM DRILLED AND TAPPED BOLT END HOLES (NO KEYS)
6880-167	В	2	9-LEVER LOCK WITH (2) 4 MM DRILLED AND TAPPED BOLT END HOLES AND (1) SWITCH (NO KEYS)
6890-069	С	3	9-LEVER LOCK WITH STANDARD BOLT (NO KEYS)
6890-166	С	3	9-LEVER LOCK WITH (2) 4 MM DRILLED AND TAPPED BOLT END HOLES (NO KEYS)
6890-167	С	3	9-LEVER LOCK WITH (2) 4 MM DRILLED AND TAPPED BOLT END HOLES AND (1) SWITCH (NO KEYS)

6890 range replaced by 6990-166 & 6990-167



KEY PART NO.	TOTAL KEY LENGTH	KEY STEM LENGTH	DESCRIPTION
6880-452	96,5 MM (3.80 INCH)	45 MM (1.77 INCH)	SET OF (2) IDENTICAL PRE-CUT NICKEL PLATED BRASS KEYS
6880-652	116,5 MM (4.59 INCH)	65 MM (2.56 INCH)	SET OF (2) IDENTICAL PRE-CUT NICKEL PLATED BRASS KEYS
6880-902	141,5 MM (5.57 INCH)	90 MM (3.54 INCH)	SET OF (2) IDENTICAL PRE-CUT NICKEL PLATED BRASS KEYS
6880-152	166,5 MM (6.56 INCH)	115 MM (4.53 INCH)	SET OF (2) IDENTICAL PRE-CUT NICKEL PLATED BRASS KEYS
6880-903	141,5 MM (5.57 INCH)	90 MM (3.54 INCH)	SET OF (3) IDENTICAL PRE-CUT NICKEL PLATED BRASS KEYS
6880-153	166,5 MM (6.56 INCH)	115 MM (4.53 INCH)	SET OF (3) IDENTICAL PRE-CUT NICKEL PLATED BRASS KEYS

STEMORBIT PART NO.	LENGTH	LENGTH WITH BIT ATTACHED	DESCRIPTION
6880-302	38,1 MM (1.50 INCH)		SET OF (2) IDENTICAL PRE-CUT DETACHABLE KEY BITS
6880-313	85 MM (3.35 INCH)	149 MM (5.87 INCH)	KEY STEM FOR DETACHABLE BIT (STEM ONLY)
6880-316	118 MM (4.65 INCH)	182 MM (7.17 INCH)	KEY STEM FOR DETACHABLE BIT (STEM ONLY)
6880-322	210 MM (8.27 INCH)	274 MM (10.79 INCH)	KEY STEM FOR DETACHABLE BIT (STEM ONLY)

	PART NO.	DESCRIPTION
	6880-500	KEYHOLE ESCUTCHEON WITHOUT SWING COVER
	6880-501	KEYHOLE ESCUTCHEON WITH SWING COVER
	6880-510	ALUMINUM KEY GUIDE TUBE 1 METER (39.4 INCHES) LONG
Ī	6880-901	METAL SETUP KEY 90 MM (3.54 INCHES) LONG OVERALL
	6880-151	METAL SETUP KEY 115 MM (4.53 INCHES) LONG OVERALL
	6880-159	ACETAL RESIN SETUP KEY 115 MM (4.53 INCHES) LONG OVERALL





ESCUTCHEON WITH COVER

GUIDE TUBE



Corporate Headquarters0ne Security Drive • Nicholasville, Kentucky 40356 • USA • Tel. 859-885-9411, Fax 859-887-2057 European Headquarters0, chemin du Croset • 1024 Ecublens • Switzerland • Tel. 41 21 694 34 00, Fax 41 21 694 34 09

